

Inclinometers

Inclinometer **MEMS / capacitive**

IN88, 1- and 2-dimensional

CANopen



The inclinometers of the IN88 series allow measuring 2-dimensional inclinations in the range of ±85° or 1-dimensional inclinations up to 360°.

With their high robustness, their protection level up to max. IP69k and their wide temperature range from -40°C to +85°C, these devices are ideally suitable for outdoor use - e.g. for mobile automation applications.



















High protection

Shock / vibration

Reverse polarity

Redundancy

Temperature

Robust

- High protection rating IP67 and IP69k in one device.
- · Highest robustness thanks to metal housing.
- Stable accuracy over the whole temperature range from -40°C up to +85°C.
- · Non long-term drift thanks to sensor array technique.

Versatile

- · Parameterizable filter.
- · Measuring direction 1- or 2-dimensional.
- With 1 x M12 connector or 2 x M12-connector.
- · Stacked installation possible for redundancy.

Order code	8.1N88 . XX2	1 . 1 2 X		
Measuring direction1 = 1-dimensional2 = 2-dimensional	Measuring range 6 = ±85° 1) 7 = 0° 360° 2)	• Interface 2 = CANopen	• Power supply 2 = 10 30 V DC	Type of connection 1 = 1 x M12 connector, 5-pin 3 = 2 x M12 connector, 5-pin

Connection technology		Order no.
Cordset, pre-assembled	M12 female connector with coupling nut for Bus in, 5-pin 5 m [16.40'] PVC cable	05.00.6091.A211.005M
	M12 male connector with external thread for Bus out, 5-pin 5 m [16.40'] PVC cable	05.00.6091.A411.005M
	M12 female connector with coupling nut for Bus in, 5-pin 1 m [3.28'] PVC cable	
	Deutsch connector, 6-pin, DT04	05.00.6091.22C7.001M
Connector, self-assembly (straight)	M12 female connector with coupling nut for Bus in, 5-pin M12 male connector with external thread for Bus out, 5-pin	05.B-8151-0/9 05.BS-8151-0/9

Further accessories can be found in the accessories section or in the accessories area of our website at: www.kuebler.com/accessories Additional connectors can be found in the connection technology section or in the connection technology area of our website at: www.kuebler.com/connection_technology

599

¹⁾ Can only be ordered in conjunction with measuring direction 2-dimensional.

²⁾ Can only be ordered in conjunction with measuring direction 1-dimensional.



CAN high-speed acc. to ISO 11898,

Inclinometers

Inclinometer MEMS / capacitive

IN88, 1- and 2-dimensional

CANopen

Technical data

General electrical c	haracteristics	:			
Power supply		10 30 V DC			
Current consumption (no	o load)	max. 70 mA			
Reverse polarity protection of the power supply		yes			
Measuring axes		1 or 2			
Measuring range	1-dimensional 2-dimensional	360°, no limit stop ±85° (see order code)			
Resolution		0.01°			
Accuracy at 25°C 1)	1-dimensional 2-dimensional	typ. ±0.2° typ. ±0.4°			
Repeat accuracy		±0.2°			
Transverse sensitivity 2)		typ. ±0.3°			
Temperature coefficient		typ. ±0.006°/K			
Sampling rate		50 Hz (20 ms)			
Limit frequency with B	utterworth filter factory setting	0.1 10 Hz, 8th order 10 Hz			
CE compliant acc. to		EMC guideline 2014/30/EU RoHS guideline 2011/65/EU			
UL approval 3)		file 224618			
E1 type-approval		10R-058255			

EMC		
Relevant standards	EN 61326-1	Electrical equipment for measurement, control and laboratory use
	EN 61000-6-2	Immunity for industrial environments
EN 55011 Klasse E	3, EN 61000-6-3	Emitted interferences for residential environments
	EN ISO 14982	Agricultural and forestry machinery, electromagnetic compatibility, test methods and acceptance criteria
EN	I 13309:2010-07	Construction machinery - Electro- magnetic compatibility of machines with internal power supply

Mechanical characteristics						
Connection CAN 1 x M12 connector 2 x M12 connector		5-pin, male connector 5-pin, male connector / 5-pin, female connector				
Weight		approx. 185 g [6.53 oz]				
Protection acc. to E	N 60529	IP67 / IP69k ³⁾				
Working temperatu	re range	-40°C +85°C [-40°F +185°F]				
Material	housing	aluminum				
Shock resistance		1000 m/s², 6 ms				
Vibration resistance		100 m/s², 10 2000 Hz				
Dimensions		80 x 60 x 23 mm [3.15 x 2.36 x 0.91"]				

	Basic- and Full-CAN CAN specification 2.0 B
Protocol	CANopen profile DS410 V1.3 with manufacturer-specific add-ons, communication profile DS301 V4.2
Baud rate	10 kbit/s, 20 kbit/s, 50 kbit/s, 125 kbit/s, 250 kbit/s, 500 kbit/s, 800 kbit/s, 1 Mbit/s software configurable
Node address	1 127 software configurable
Termination switchable	software configurable
LSS protocol	DS305 layer setting services 2.2

General information on CANopen

Interface characteristics CANopen

Interface

The CANopen inclinometers support the latest CANopen communications profile according to DS301. In addition, device-specific profiles such as the inclinometer profile DS410 and DS305 (LSS) are available.

The following operating modes may be selected: Polled Mode, Cyclic Mode, Sync Mode. Moreover, scale factors, preset values and many other additional parameters can be programmed via the CAN bus. When switching the appliance on, all parameters are loaded from a flash memory. These parameters have previously been stored in a zero-voltage secure manner. The output values position, position raw value, sensor temperature and sensor information can be combined very variably as a PDO (PDO mapping). The inclinometers are available with one or two connectors.

The device address and baud rate can be set/modified by means of the software. The two-color LED indicates the operating or fault status of the CAN bus, as well as the status of the internal diagnostics.

LSS layer setting services DS305 V2.2

- Global command support for node address and baud rate configuration.
- Selective protocol via identity object (1018h).

CANopen communication profile DS301 V4.2

Among others, the following functionality is integrated (Class C2 functionality):

- NMT slave.
- Heartbeat protocol.
- · Identity object.
- Error behavior object.
- Variable PDO mapping, 2 sending PDO's.
- Node address, baud rate and programmable CANbus termination.

CANopen inclinometer profile DS410 V1.3

The following parameters can be programmed:

- Variable PDO mapping of position, position raw value, sensor temperature and sensor information.
- Extended failure management.
- User interface with visual display of bus and failure status 1 LED two-color.
- Customer-specific protocol.
- "Watchdog controlled" device.

A full description of the technical data can be found in the relevant product manual at www.kuebler.com.

¹⁾ Over the whole temperature and max. measuring range 1-dimensional $\leq \pm 0.4^{\circ}$; 2-dimensional $\leq \pm 1^{\circ}$.

¹⁻dimensional $\leq \pm 0.4^{\circ}$; 2-dimensional $\leq \pm 1^{\circ}$. 2) Only for 2-dimensional measuring direction

The IP protection class is not UL-tested. Verified by Kübler.



Inclinometers

Inclinometer		
MEMS / capacitive	IN88, 1- and 2-dimensional	CANopen

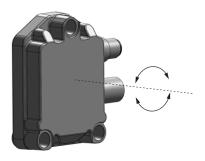
Terminal assignment

Interface	Type of connection	1 x M12 connector, 5-pin						
					Bus IN			2
2	1	Signal:	+V	0 V	CAN_GND	CAN_H	CAN_L	
		Pin:	2	3	1	4	5	

Interface	Type of connection	2 x M12 connector, 5-pin							
			Bus OUT				2		
		Signal:	+V	0 V	CAN_GND	CAN_H	CAN_L	$\left(\bigcirc \bigcirc \bigcirc \bigcirc \right)$	
2	3	Pin:	2	3	1	4	5	(4)	
2 3				Bus IN			2		
		Signal:	+V	0 V	CAN_GND	CAN_H	CAN_L		
		Pin:	2	3	1	4	5	•	

Direction of inclination

1-dimensional



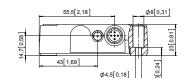
2-dimensional

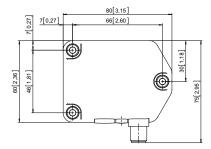


Dimensions

Dimensions in mm [inch]

1 x M12 connector 5-pin, male contacts





- 1 x M12 connector 5-pin, male contacts
- 1 x M12 connector 5-pin, female contacts

